Instruction Manual

Ball Valves

Chemtech Scientific provides access to this content as a courtesy.

We do not own the content contained in this document.

All rights and credit go directly to its rightful owners.

www.chemtechsci.com

Call us at: 484-424-9415



| Description | Item Number | Description | ltem Number |
|---------------------------|----------------|----------------------------|----------------|
| IBV16MKS Ball Valve | C360-00-100 | IBV40MKS Ball Valve | C360-00-300 |
| IBV16MS Ball Valve ½" BSP | C360-00-110 | IBV40MS Ball Valve 1½" BSP | C360-00-310 |
| IBV25MKS Ball Valve | C360-00-200 | IBV50MKS Ball Valve | C360-00-400 |
| IBV25MS Ball Valve 1" BSP | C360-00-210 | IBV50MS Ball Valve 2" BSP | C360-00-410 |

RoHS Certificate of Compliance

We, Edwards,

Crawley Business Quarter,

Manor Royal, Crawley, West Sussex, RH10 9LW, UK

Declare that the following IBV Ball Valve products;

| <u>Material Description</u> | <u>Material Number</u> |
|-----------------------------|------------------------|
|-----------------------------|------------------------|

| IBV16MKS NW16 Ball Valve Stainless Steel | C36000100 |
|--|-----------|
| IBV16MS 1/2"Bsp Ball Valve S/S | C36000110 |
| IBV25MKS Ball Valve Stainless Steel | C36000200 |
| IBV25MS 1" Bsp Ball Valve S/S | C36000210 |
| IBV40MKS NW40 Ball Valve Stainless Steel | C36000300 |
| IBV40Ms 11/2" Bsp Ball Valve S/S | C36000310 |
| IBV50MKS NW50 Ball Valve Stainless Steel | C36000400 |
| IBV50MS 2" Bsp Ball Valve S/S | C36000410 |

conform to the materials limits of EU Directive 2011/65/EC on the Restriction of Certain Hazardous Substances, that is they contain less than the following levels in homogeneous materials (subject to the exemptions allowed by the Directive):

0.1wt% for hexavalent chromium, lead, mercury, PBB and PBDE; 0.01wt% for cadmium.

This information relates only to products sold on or after the date of this certificate. Edwards has taken all reasonable steps to confirm this statement, which is based mainly on information from our suppliers.

Whilst the RoHS Directive does not legally apply to this vacuum equipment, we recognize that component compliance is relevant to many of our customers.

| | 25.10.2012 Eastbourne |
|--|-----------------------|
| Sara Fry | Date and Place |
| Senior Environmental Health & Safety Manager | |

Contents

| Section | on Page |
|-------------------|--|
| 1 | Introduction |
| 1.1 1.2 1.3 | Scope and definitions Description Construction |
| 2 | Technical data |
| 2.1 2.2 2.3 | Performance |
| 3 | Installation |
| 3.1 3.2 | Unpack and inspect |
| 4 | Operation |
| 5 | Maintenance |
| 5.1 5.2 5.3 | General information |
| 6 | Storage and Disposal |
| 6.1 6.2 | Storage Disposal |
| | Index |
| | |

Illustrations

| Figure | | Page | 3 |
|--------|--------------------------------|------|---|
| 1 | BSP Ball valve dimensions (mm) | | 5 |
| 2 | NW Ball valve dimensions (mm) | | - |

For return of equipment, complete the HS Forms at the end of this manual. $\label{eq:heaviside}$

| Cont | Tab | les | |
|------------|--------|------------------------------|-----|
| ents | Table | Pa | age |
| J , | 1 2 | Technical data Fault finding | : |

1 Introduction

1.1 Scope and definitions

This manual provides installation, operation and maintenance instructions for the following equipment:

- IBV16MKS ball valve
- IBV16MS ball valve 0.5 inch BSP
- IBV25MKS ball valve
- IBV25MS ball valve 1.0 inch BSP
- IBV40MKS ball valve
- IBV40MS ball valve 1.5 inch BSP
- IBV50MKS ball valve
- IBV50MS ball valve 2.0 inch BSP

The pump must be used as specified in this manual. Read this manual before installing and operating the pump.

Important safety information is highlighted as WARNING and CAUTION instructions; these instructions must be obeyed. The use of WARNINGS and CAUTIONS is defined below.



WARNING

Warnings are given where failure to observe the instruction could result in injury or death to people.

CAUTION

Cautions are given where failure to observe the instruction could result in damage to the equipment, associated equipment and process

The units used throughout this manual conform to the SI international system of units of measurement.

1.2 Description

The IBVMKS and IBVMS ball valves are lever operated vacuum valves designed for long and trouble free operation.

The valves are only available with a stainless steel body in an inline configuration.

1.3 Construction

This range of valves is constructed of a lever attached to a stainless steel ball which is surrounded by Teflon cups which are held in compression against the ball by the screwed end flange. This flange is thread locked to prevent the valve from being dismantled as the compression on the ball is factory set.

2 Technical data

2.1 Performance

| Performance data | See Table 1 |
|------------------|-------------|
| | |

2.2 Materials

| Exposed to vacuum: Valve body Valve seats | AISI316L Stainless Steel Teflon |
|---|------------------------------------|
| External only: Lever cover | PVC |

2.3 Mechanical data

| Dimensions | See Figure 1 and Figure 2 |
|-------------|---------------------------|
| Flange size | See Table 1 |
| Mass | See Table 1 |

Table 1 - Technical data

| NW/BSP | Size 16 | Size 25 | Size 40 | Size 50 |
|-------------------------------------|----------------------|----------------------|----------------------|----------------------|
| Molecular conductance | 5.5 ls ⁻¹ | 16 Is ⁻¹ | 47 Is ⁻¹ | 86 Is ⁻¹ |
| Leak tightness mbar/Itrs sec | 1 x 10 ⁻⁶ |
| Maximum pressure | 105 PSI (7 bar) | 105 PSI (7 bar) | 105 PSI (7 bar) | 105 PSI (7 bar) |
| Ambient operating temperature range | 5 to 65°C | 5 to 65°C | 5 to 65°C | 5 to 65°C |
| Mean time to failure (MTTF) | 30,000 cycles | 30,000 cycles | 30,000 cycles | 30,000 cycles |
| Maximum baking temperature * | 70°C | 70°C | 70°C | 70°C |
| Mass BSP NW | 0.75 kg 1.20 kg | 1.50 kg 1.75 kg | 2.60 kg 3.10 kg | 3.60 kg 4.3 kg |

^{*} During baking, precautions must be taken to avoid physical contact with the valve.

3 Installation



WARNING

Take appropriate safety precautions when installing the valve in a system which has pumped dangerous process substances.



WARNING

Do not open or close this valve until it is attached by both ends to a system as the rotary ball mechanism can cause injury to any appendage inserted into the mechanism.



WARNING

The handle cover is manufactured from PVC. Do not store or use near an ignition source.

3.1 Unpack and inspect

Remove all the packing materials and check the IBV ball valve.

If the valve is damaged, notify the supplier and carrier in writing within three days; state the Item Number of the valve together with the order number and suppliers invoice number. Retain the packing materials for inspection. Do not use the valve if damaged.

3.2 Install the valve

The valve is normally supported by the pipeline it is fitted to and can be mounted in any orientation. Connect the valve to the vacuum system with standard NW coupling components or BSP male threaded pipe or adaptors coated with PTFE tape.

The operating handle cannot be re-orientated as the stop mechanism will not permit it to operate or operate fully in any other assembly mode.

4 Operation

Move the lever until it is inline or parallel to the valve's axis and the valve is fully open. To fully close the valve, operate the lever until it is at 90 degrees to the valve axis.

5 Maintenance

5.1 General information

The IBV ball valves are designed to require little user maintenance. Edwards recommends periodic cleaning and adjustment of the valve operating shaft gland nut after approximately 30,000 cycles. There are no parts available for spares, as removal and refitting of the seals requires specialised factory tooling.

5.2 Safety information

Observe all appropriate safety precautions when performing maintenance on a valve from a system which has pumped dangerous process substances.

Ensure that maintenance is performed in a well ventilated area.

Do not use abrasive or reactive chemical substances to clean the valve. Do not use solvents to clean the seals.

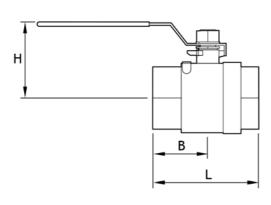
Dispose of all components which have been contaminated by dangerous process substances in a safe manner.

5.3 Fault finding

Table 2 - Fault finding

| Symptoms | Check |
|---------------------|--|
| Valve will not open | Is the valve blocked? |
| | Is the valve full of debris? Is the shaft seal nut loose? |

Figure 1 - BSP Ball valve dimensions (mm)



| Size (inches) | E | Н | L | В | T (BSP) (inches) |
|------------------|-----|------|-------|------|---------------------|
| 0.5 | 123 | 56.5 | 65.3 | 30.9 | 0.5 |
| 1.0 | 145 | 69.3 | 88.7 | 44.3 | 1.0 |
| 1.5 | 189 | 84.5 | 109.0 | 54.5 | 1.5 |
| 2.0 | 189 | 95.0 | 125.3 | 62.2 | 2.0 |

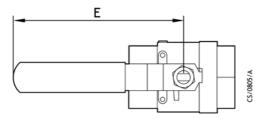
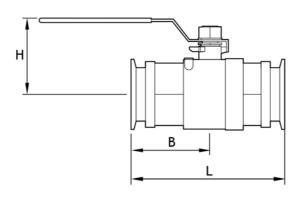


Figure 2 - NW Ball valve dimensions (mm)



| - | <u>E</u> | • |
|---|----------|-----------|
| | | CS/0806/A |

| Size (inches) | E | Н | L | В | KF |
|------------------|-----|------|-------|------|-------|
| 0.5 | 123 | 56.5 | 97.3 | 46.9 | 10/16 |
| 1.0 | 145 | 69.3 | 125.7 | 62.8 | 25 |
| 1.5 | 189 | 84.5 | 166.0 | 83.0 | 40 |
| 2.0 | 189 | 95.0 | 175.9 | 87.5 | 50 |

6 Storage and disposal

6.1 Storage

Place protective covers over the valve ports and store the IBV ball valve in cool, dry conditions until required for use.

6.2 Disposal

Dispose of the IBV ball valve and any components removed from it safely in accordance with local and national safety and environmental requirements.

Particular care must be taken with components which have been contaminated with dangerous process substances.



WARNING

Do not incinerate the valve. Incineration may cause emission of noxious fumes.

Index

| Construction1 |
|-------------------------|
| Description1 |
| F Fault finding5 |
| Install the valve |
| Maintenance |
| Operation4 |
| Performance |
| Safety information |
| Technical data2 |
| U Unpack and inspect |